

# Arms Trade Treaty: Status of Participation

Dumisani DLADLA, Head of the ATT Secretariat 16 February 2022



## **General Overview**

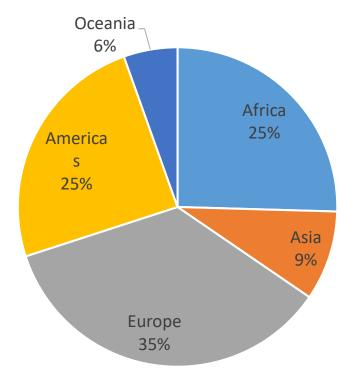
	No.	
tates Parties	110	
Signed and ratified	95	
Signed and approved	2	54 28%
Signed and accepted	2	
Acceded	11	1 110
gnatory States	31	1% 30 56% 15%
States that have <u>signed</u> but not ratified, approved, or accepted	30	
States that have signed but indicated they <u>do not intend to</u> <u>become a party</u> to the Treaty	1	
tates that have <u>not joined</u>	54	
		States Parties Signatories No intent Not journal of the states of the



## **Distribution of States**

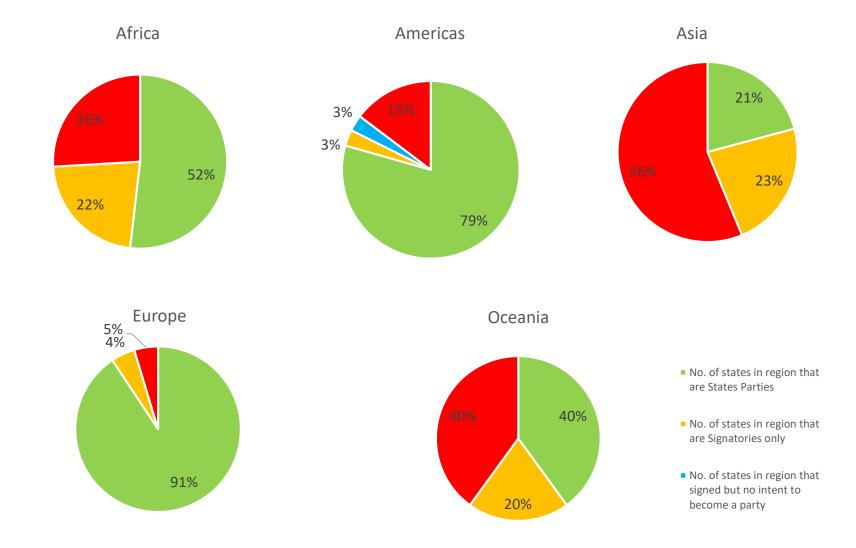
**Distribution of States by region** Oceania 7% Africa 28% Americas 18% Europe 22% Asia 25%

**Distribution of ATT States Parties by region** 





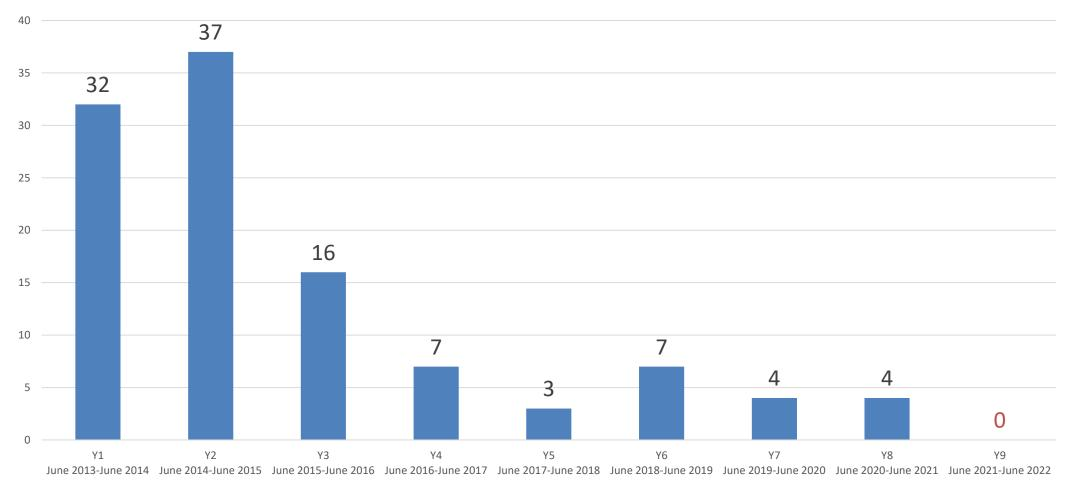
## **Regional overview**





### **Participation rates**

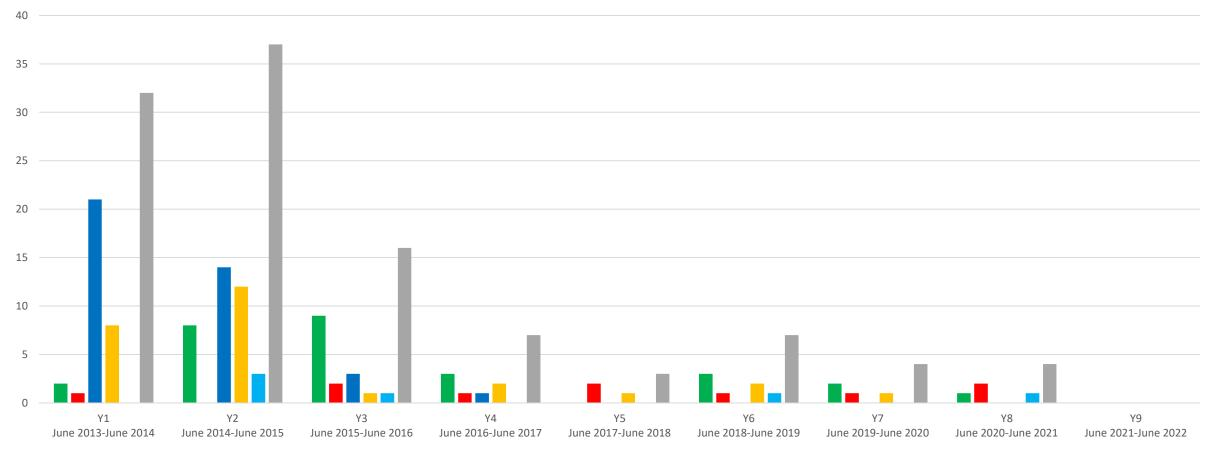
Rate of universalization (June 2013 - June 2022)





#### **Participation rates**

#### Rate of universalization - by region (June 2013 - June 2022)



Africa Asia Europe Americas Oceania